# HOLIDAYS HOME WORK 2020-21

## CLASS-I

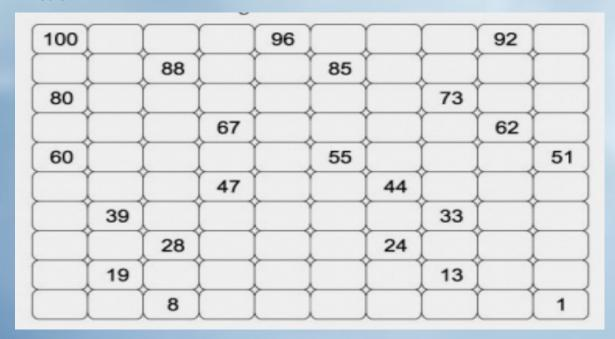


## MADRIEMATICS



## Holidays Home Work 2020-21 Subject - Mathematics

- 1. Learn and write tables from 2 to 5.
- 2. Learn and write number names (1-10).
- 3. Complete book exercises of Chapter 1 and 2.
- 4. Complete the backward counting by writing the missing number in the grid given below



5. Draw balls for each number to find out which number is greater in each group. Colour the balls drawn for the greater number.

5	
7	
3	
8	

6. Draw stars for each number to find out which number is smaller in each group. Colour the stars drawn for smaller number.

6	
4	
9	
2	

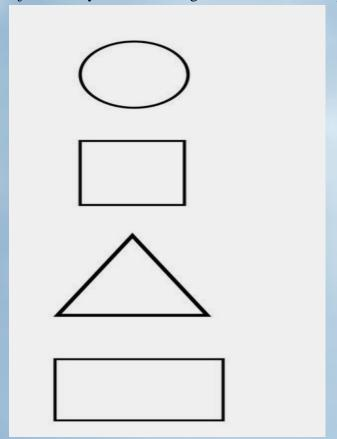
7. Find the Hidden number names in the grid given below and colour them.

J-									
0	E	Т	w	0	н	F	0	U	R
N	V	к	w	R	J	Р	A	F	N
E	V	×	E	1 7	G	н	т	z	С
w	M	U	E	к	L	U	Y	×	1/4I
Т	н	R	E	E	G	н	J	Q	E
w	E	R	Y	R	Q	Z	L	Т	s
R	М	0	P	N	A	F	R	z	E
z	s	1	×	I	E	1	В	V	V
х	G	F	N	N	K	V	D	Т	E
т	E	N	Н	E	M	E	Y	н	N
							- 0		

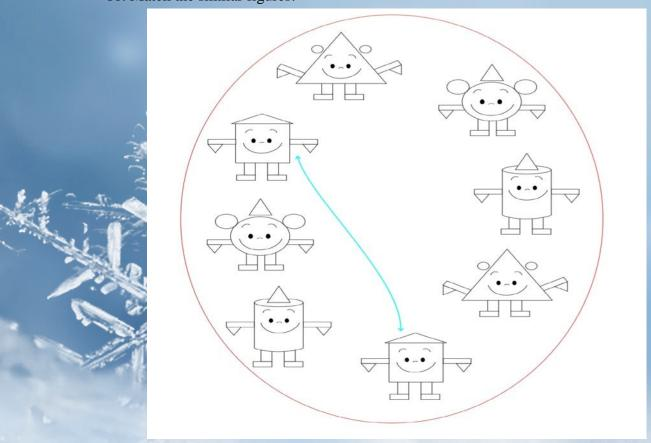
8. Write down names of your family members. Learn the spelling of names of your family members and write down whose name consists of maximum alphabets and who has least number of alphabets.



9. Name at least 4 objects from your surrounding that resemble the shapes given below:



10. Match the similar figures:



11. Talk your family members and find out their ages. Now tell who the eldest is and the youngest member of your family. Arrange their ages in ascending order as well as in descending orders.

# हिन्दी



## आई॰ टी॰ बी ॰ पी॰ पब्लिक स्कूल, द्वारका ग्रीष्म अवकाश गृह कार्य (२०२०) कक्षा -प्रथम, विषय – हिंदी

- १) कॉपी में कराये गए कार्य को याद करे।
- २) प्रतिदिन एक पेज सुलेख लिखे । उदाहरण :- राजा बाजा बजा । राधा पनघट पर चल । दिन निकल आया ।
- 3) अपना नाम हिंदी में लिखना सीखे।
- ४) रंगीन पेस्टल शीट्स पर एक पारिवारिक एल्बम बनाये ,एक शीट पर केवल दो ही परिवार के सदस्य की तस्वीर चिपकाए और वो सदस्य आपके क्या लगते हैं लिखे जैसे :-

उदहारण : मम्मी की तस्वीर लगाई और उसके निचे लिखा - माता
ऐसे ही आगे करे\_\_\_\_ पिता , दादा , मामा, भाई , बहन आदि ।
नोट :- एल्बम के पहले पेज को सुन्दर सा सजाये और उसपर अपना नाम हिंदी में
लिखे।

9) तीन अक्षर , चार अक्षर वाले शब्द, आ की मात्रा और इ की मात्रा वाले २०-२० शब्द कॉपी में लिखकर उनके चित्र बनाये / चिपकाये।

नोट :- परिवेश पुस्तक का पाठ १, पाठ -२ और पाठ -३ के पीछे का अभयास कार्य पुस्तक में पूरा करो।

## ENVIRONMENTAL STUDIES



## ITBP PUBLIC SCHOOL, DWARKA HOLIDAYS HOMEWORK

**Subject: EVS** 

- 1. Read Lesson 1( MY BODY)
- 2. Read Lesson 2( THE FOOD WE EAT)
- 3. Read Lesson 5( I LOVE MY FAMILY)
- 4. Complete notebook work.
- 5. Learn and revise work done so far.

#### 6. PROJECT WORK:

Make a FOOD DIARY and write down what you will have for breakfast, lunch and dinner for one week.

Also draw a star ( ) and write the name if you eat a fruit every day.

DAY	BREAKFAST	LUNCH	DINNER
MONDAY			



7. Make a Flip n Flap book on 5 senses using creativity.



## ENGLISH





## ITBP PUBLIC SCHOOL, DWARKA

As the holidays have begun.
It's time for us to have some fun.
It is time to see amazing kids' movies.
And help our mama in making goodies.





We will make new friends and play lots of games.
Spend time with them and know their names.
We got a big break from school, to enjoy the vacation and stay cool.

We are free to do anything we like Playing, reading or riding our bike. We will sleep on time and rise with the bright sun.

As the holidays have begun

It's time for us to have some fun.





#### Dear Children

Its vacation time again! During the long hot afternoon beat the heat by staying indoors & doing some interesting & innovative activities.

A book is a child's best friend. Develop a love for reading. Read any 3 story books and find out new words and use them in your daily conversation.

A healthy mind resides in a healthy body. Start your day early and set a routine. Learn to take some personal hygiene by including healthy habits like brushing teeth twice daily, washing hands at regular intervals. Trimming nails and bathing daily.

Experience and Value Nature. Play indoor games, do yoga, dance and meditation to keep yourself fit and healthy.

Happiness is when you care, help and share. Do help around the house doing small jobs like making beds, filling water bottles, watering plants, etc.

Encourage self-responsibility. Prepare your favourite mocktail/ sandwich yourself.

Conserve Nature. Feed the birds with food and water. Plant a tree. Minimize the wastage of resources like water and electricity.

Good manners are the key. Respect your parents and elders. Practice the Magic Words-Please, Sorry, Excuse me and Thank you.

#### Must do:

Drink lots of water/juices and eat healthy food.

Read everyday.

Watch less T.V.

Cyber Fun: Suggested internet sites to visit.

www.funbrain.com

www.magickeys.com

BE SAFE, HAVE FUN AND ENJOY THE LEISURE TIME WITH FAMILY.......HAPPY VACATION.

# Happy Father's Day

Let's take the time to say "Thanks, dad.
I'm glad you're mine."

**LEARNING OUTCOME** - To enhance creativity and to express love for our parents.



Gift a special card to your Dad with the help of elders in the family.

### You will require-

- Cartridge sheet or chart paper A4 size
- Paintbrush
- Paints

#### What to do-

- First are the footprints and handprints.
- Do the "body "which is the footprint, in blue. While the "cape" which is the Handprint, in red.
- Paint a circle on the canvas for the head and paint hands/arms coming from the "foot/body" of your superhero.
- Paint on some clouds or other embellishments to the canvas.
- Click a photo gifting the card to your Dad and paste its printout (postcard size) on a coloured A-4 size pastel sheet.

#### **ENGLISH**

- 1. Revise the syllabus done till the month of May.
- 2. Improve your writing. Write one page of English Cursive writing daily.
- 3. Paste the photographs of your Father and Mother (on A-4 sheet) and frame few sentences about them with the help of your parents.
- 4. Do the given worksheets.

Look at the underlined nouns in each sentence. Tell if the noun is person, place, animal or thing.

1.	The <u>store</u> is open on Sunday.	place
2.	The <u>car</u> was in front of the house.	
3	She was going to catch the <u>ball</u> .	
4.	I could not see the <u>boy</u> .	
5.	Chips are my favorite snack.	
6.	I got two books from the <u>library</u> .	
7.	My <u>teacher</u> is very nice to the class.	
8.	We saw the last <u>leaf</u> fall.	
9.	He left his bag at the <u>school</u> .	
10.	The <u>doctor</u> gave me a sucker.	

## **SINGULAR-PLURAL**

Find the plurals of the given words in the maze below:

CAT BOX TREE DOG COLOUR

BALL BAT TOY WISH

DISH PEN FLOWER

В	0	X	E	S	V	U	T	R	E	E	S
0	L	D	W	C	A	T	S	Y	0	U	K
D	0	G	S	H	<b>Y</b>	K	В	A	J (7)	S	J.
C	0	L	0	U	R	S	N	Н	G	1	K
0	J	L	P	E	N	S	U	T	0	Y	S
W		S	H	E	S	K	0	L		P	U
N	J	G	V	C	F	L	0	W	E	R	S
В	A	L	L	S	В	D	T	S	H	E	S
0	K	H	F	D	E	T	S	W	Q	Α	X